Page 1 of 6 **MDAnderson Evaluation and Management of Suspected Immune-Mediated Nephritis** ancer Center

Making Cancer History*

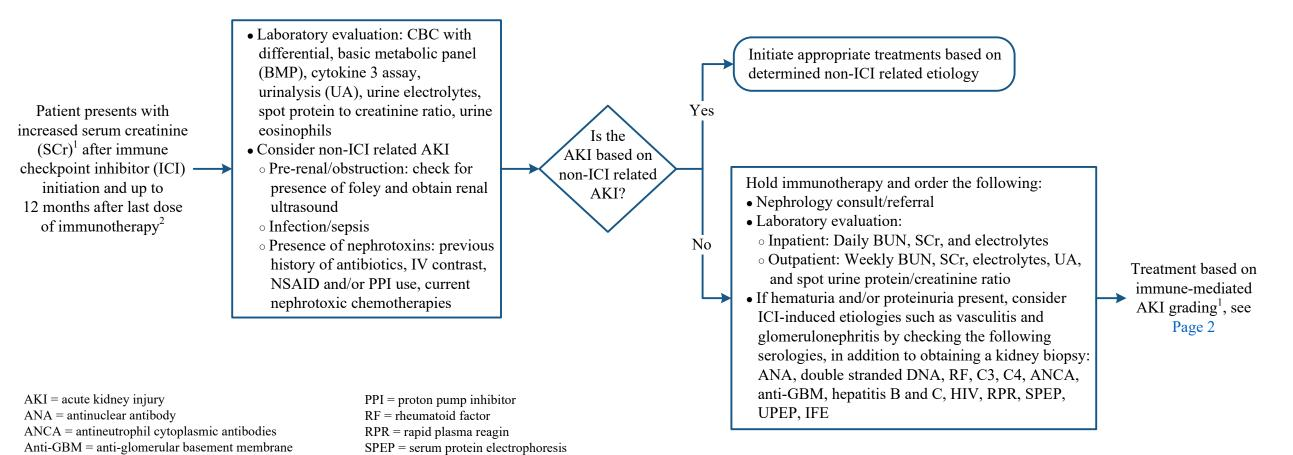
THE UNIVERSITY OF TEXAS

Disclaimer: This algorithm has been developed for MD Anderson using a multidisciplinary approach considering circumstances particular to MD Anderson's specific patient population, services and structure, and clinical information. This is not intended to replace the independent medical or professional judgment of physicians or other health care providers in the context of individual clinical circumstances to determine a patient's care. This algorithm should not be used to treat pregnant women.

PRESENTATION

ASSESSMENT

TREATMENT



¹Refer to AKI grading chart, see Appendix A

NSAID = nonsteroidal anti-inflammatory drugs

C3 = complement component 3

C4 = complement component 4

²PD-1 inhibitors (pembrolizumab, nivolumab, cemiplimab), PD-L1 inhibitors (atezolizumab, avelumab, durvalumab), CTLA-4 inhibitor (ipilimumab, tremelimumab)

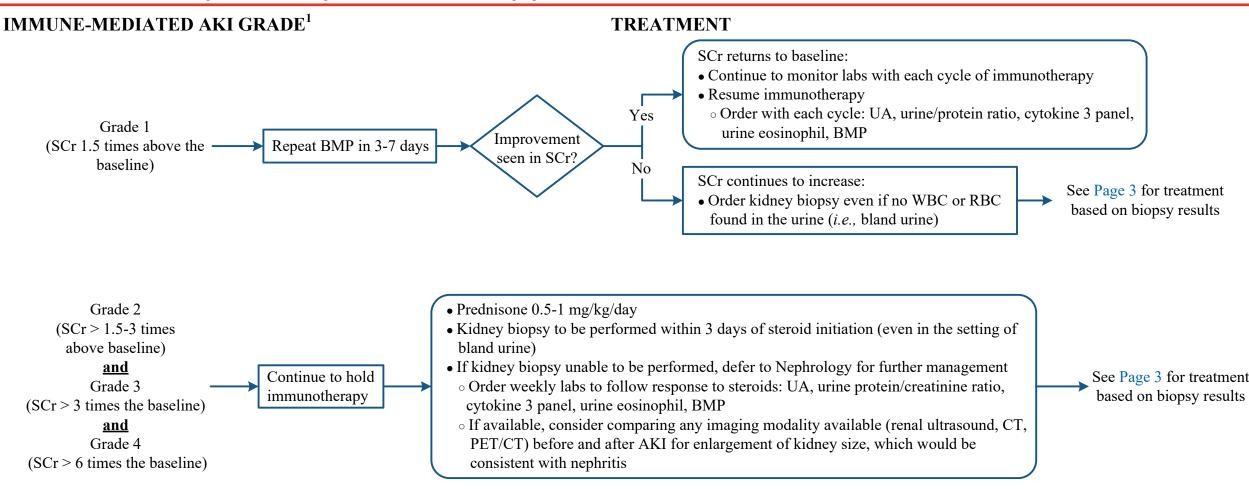
UPEP = urine protein electrophoresis

IFE = immunofixation electrophoresis

THE UNIVERSITY OF TEXAS MDAnderson Concer Center Evaluation and Management of Suspected Immune-Mediated Nephritis

Making Cancer History*

Disclaimer: This algorithm has been developed for MD Anderson using a multidisciplinary approach considering circumstances particular to MD Anderson's specific patient population, services and structure, and clinical information. This is not intended to replace the independent medical or professional judgment of physicians or other health care providers in the context of individual clinical circumstances to determine a patient's care. This algorithm should not be used to treat pregnant women.



anti-VEGF = anti-vascular endothelial growth factor

¹Refer to AKI grading chart, see Appendix A

Note: Evaluate the risks and benefits of a kidney biopsy with the patient and the oncology team, especially with patients with a solitary kidney. In addition, coordinate with the oncology team if the patient is on anti-VEGF treatments and/or anticoagulation to be held prior to the biopsy to decrease the risk of bleeding.

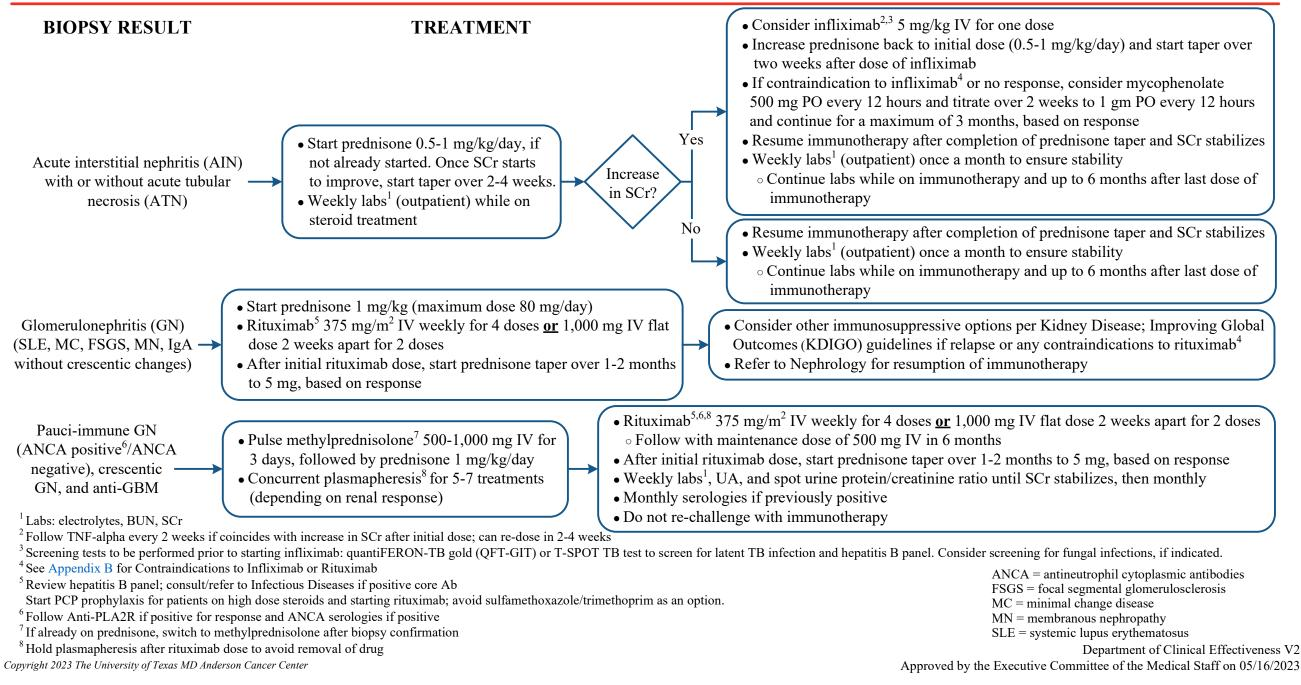
Page 3 of 6 **MD**Anderson **Evaluation and Management of Suspected Immune-Mediated Nephritis**

Making Cancer History®

ancorl

THE UNIVERSITY OF TEXAS

Disclaimer: This algorithm has been developed for MD Anderson using a multidisciplinary approach considering circumstances particular to MD Anderson's specific patient population, services and structure, and clinical information. This is not intended to replace the independent medical or professional judgment of physicians or other health care providers in the context of individual clinical circumstances to determine a patient's care. This algorithm should not be used to treat pregnant women.



Page 4 of 6 MDAnderson **Evaluation and Management of Suspected Immune-Mediated Nephritis** Cancer Center

Making Cancer History®

THE UNIVERSITY OF TEXAS

Disclaimer: This algorithm has been developed for MD Anderson using a multidisciplinary approach considering circumstances particular to MD Anderson's specific patient population, services and structure, and clinical information. This is not intended to replace the independent medical or professional judgment of physicians or other health care providers in the context of individual clinical circumstances to determine a patient's care. This algorithm should not be used to treat pregnant women.

APPENDIX A: Grades of Immune-Mediated AKI

Determine Grade (G) of AKI

- Grade 1 (G1): creatinine 1.5 times above the baseline
- Grade 2 (G2): creatinine > 1.5-3 times above the baseline
- Grade 3 (G3): creatinine > 3 times the baseline
- Grade 4 (G4): creatinine > 6 times the baseline

APPENDIX B: Contraindications to Infliximab and Rituximab

Contraindications to infliximab

- Tuberculosis exposure
- Hepatic impairment
- Heart failure

Contraindication to rituximab

• Hepatitis B exposure

Page 5 of 6 **Evaluation and Management of Suspected Immune-Mediated Nephritis** MDAnderson

Making Cancer History®

THE UNIVERSITY OF TEXAS

'ancor(

Disclaimer: This algorithm has been developed for MD Anderson using a multidisciplinary approach considering circumstances particular to MD Anderson's specific patient population, services and structure, and clinical information. This is not intended to replace the independent medical or professional judgment of physicians or other health care providers in the context of individual clinical circumstances to determine a patient's care. This algorithm should not be used to treat pregnant women.

SUGGESTED READINGS

- Abudayyeh, A., Abdelrahim, M., & Albiges, L. (2019). Renal toxicities associated with immune checkpoint inhibitors. In M. S. Ernstoff, I. Puzanov, C. Robert, A. Diab, & P. Hersey (Eds.), SITC's Guide to Managing Immunotherapy Toxicity (pp. 171-183). DemosMedical, Springer Publishing. https://doi.org/10.1891/9780826172150.0012
- Awiwi, M. O., Abudayyeh, A., Abdel-Wahab, N., Diab, A., Gjoni, M., Xu, G., ... Elsayes, K. (2023). Imaging features of immune checkpoint inhibitor-related nephritis with clinical correlation: A retrospective series of biopsy-proven cases. European Radiology, 33(3), 2227-2238. https://doi.org/10.1007/s00330-022-09158-8
- Brahmer, J. R., Lacchetti, C., Schneider, B. J., Atkins, M. B., Brassil, K. J., Caterino, J. M., ... Thompson, J. A. (2018). Management of immune-related adverse events in patients treated with immune checkpoint inhibitor therapy: American Society of Clinical Oncology Clinical Practice Guideline. Journal of Clinical Oncology, 36(17), 1714-1768. https://doi.org/10.1200/JCO.2017.77.6385
- Cortazar, F. B., Kibbelaar, Z. A., Glezerman, I. G., Abudayyeh, A., Mamlouk, O., Motwani, S. S., . . . Leaf, D. E. (2020). Clinical features and outcomes of immune checkpoint inhibitorassociated AKI: A multicenter study. Journal of the American Society of Nephrology, 31(2), 435-446. https://doi.org/10.1681/ASN.2019070676
- Haanen, J. B. A. G., Carbonnel, F., Robert, C., Kerr, K. M., Peters, S., Larkin, J., & Jordan, K. (2017). Management of toxicities from immunotherapy: ESMO Clinical Practice Guidelines for diagnosis, treatment and follow-up. Annals of Oncology, 28(Suppl 4), iv119-iv142. https://doi.org/10.1093/annonc/mdx225
- KDIGO Clinical Practice Guideline. (2020). Glomerular Diseases (KDIGO Guideline June 2020). Retrieved from https://kdigo.org/wp-content/uploads/2017/02/KDIGO-GN-GL-Public-Review-Draft 1-June-2020.pdf
- Lee, M. D., Seethapathy, H., Strohbehn, I. A., Zhao, S. H., Boland, G. M., Fadden, R., . . . Sise, M. E. (2021). Rapid corticosteroid taper versus standard of care for immune checkpoint inhibitor induced nephritis: A single-center retrospective cohort study. Journal for Immunotherapy of Cancer, 9(4), e002292. https://doi.org/10.1136/jitc-2020-002292
- Lin, J. S., Mamlouk, O., Selamet, U., Tchakarov, A., Glass, W. F., Sheth, R. A., ... Abudayyeh, A. (2021). Infliximab for the treatment of patients with checkpoint inhibitor-associated acute tubular interstitial nephritis. OncoImmunology, 10(1), 1877415. https://doi.org/10.1080/2162402X.2021.1877415
- Lin, J. S., Wang, D. Y., Mamlouk, O., Glass, W. F., Abdelrahim, M., Yee, C., & Abudayyeh, A. (2020). Immune checkpoint inhibitor associated reactivation of primary membranous nephropathy responsive to rituximab. Journal of ImmunoTherapy of Cancer, 8(2), e001287. https://doi.org/10.1136/jitc-2020-001287
- Mamlouk, O., Lin, J., Abdelrahim, M., Tchakarov, A., Glass, W., Selamet, U., ... Abudayyeh, A. (2020). Checkpoint inhibitor-related renal vasculitis and use of rituximab. Journal for Immunotherapy of Cancer, 8(2), e000750. https://doi.org/10.1136/jitc-2020-000750
- Mamlouk, O., Selamet, U., Machado, S., Abdelrahim, M., Glass, W. F., Tchakarov, A., . . . Abudayyeh, A. (2019). Nephrotoxicity of immune checkpoint inhibitors beyond tubulointerstitial nephritis: Single-center experience. Journal for ImmunoTherapy of Cancer, 7(1), 2. https://doi.org/10.1186/s40425-018-0478-8
- National Comprehensive Cancer Network. (2023). Management of Immunotherapy-Related Toxicities (NCCN Guideline Version 1.2023). Retrieved from https://www.nccn.org/professionals/physician gls/pdf/immunotherapy.pdf
- Ratanasrimetha, P., Reddy, V. D., Kala, J., Tchakarov, A., Glass, W. F., Msaouel, P., & Lin, J. S. (2022). Case Report: Successful treatment of late-onset immune checkpoint inhibitorassociated membranous nephropathy in a patient with advanced renal cell carcinoma. Frontiers in Immunology, 13, 898811. https://doi.org/10.3389/fimmu.2022.898811
- Seethapathy, H., Zhao, S., Chute, D. F., Zubiri, L., Oppong, Y., Strohbehn, I., ... Sise, M. E. (2019). The incidence, causes, and risk factors of acute kidney injury in patients receiving immune checkpoint inhibitors. Clinical Journal of the American Society of Nephrology, 14(12), 1692-1700. https://doi.org/10.2215/CJN.00990119

Page 6 of 6 **MDAnderson Evaluation and Management of Suspected Immune-Mediated Nephritis** enter

Making Cancer History*

THE UNIVERSITY OF TEXAS

ancor(

Disclaimer: This algorithm has been developed for MD Anderson using a multidisciplinary approach considering circumstances particular to MD Anderson's specific patient population, services and structure, and clinical information. This is not intended to replace the independent medical or professional judgment of physicians or other health care providers in the context of individual clinical circumstances to determine a patient's care. This algorithm should not be used to treat pregnant women.

DEVELOPMENT CREDITS

This practice consensus statement is based on majority opinion of the Nephritis experts at the University of Texas MD Anderson Cancer Center for the patient population. These experts included:

Core Development Team Leads

Ala Abudayyeh, MD (Nephrology) Jamie Lin, MD (Nephrology) Omar Mamlouk, MBBS (Nephrology)

Workgroup Members

Adi Diab, MD (Melanoma Medical Oncology) Khalid Elsayes, MD (Abdominal Imaging) Wendy Garcia, BS⁺ Amy Pai, PharmD⁺ Amishi Shah, MD (Genitourinary Medical Oncology) Bilal Siddiqui, MD (Genitourinary Medical Oncology) Sumit Subudhi, MD, PhD (Genitourinary Medical Oncology) Cassian Yee, MD (Melanoma Medical Oncology)

Clinical Effectiveness Development Team